



JMD Gardens, Sector-33, Sohna Road, Gurgaon

## **Cuddle up... Throttle up...**


Living in a garden like ambience and style is everyone's dream. Far away from the hustle of city life and amidst the rustle of boutique styling. JMD Gardens is one fine example of architectural expertise, built on premium specifications located strategically and designed for lifelong celebrations.





## Deck it up, live it up...

Lifestyle will be like a brand new canvas of colorful energies framed in priceless confines of 3, 4 bedroom apartment and deluxe penthouse, Space, balconies, comfort zones, leisure areas, lounging interludes, healthy prescriptions and rejuvenating routines... JMD Gardens have the right potion of intoxication life you have always dreamt of.



which you are a proud member.

## **FEATURES:-**

## LIFT:-

High-speed automatic
 Lifts serving every floor

#### **CAR PARKING:-**

Provision for covered/open
 Parking and visitor parking

## **GENERATOR:**

Power back-up for common and essential areas

## **COMMUNICATION:-**

Cable TV and Intercom System

#### **SAFETY AND SECURITY:-**

- State-of-fire fighting equipment and extinguishers
- Top of the line security measures

### **MAINTENANCE FACILITIES:-**

- In-house plumber and electrician round the clock,
- Centralized payment of electricity and telephone
- Landscaped Gardens and Water Bodies

#### **PLAY ZONES:-**

- Lawn Tennis / Basket
- Children's Play Area

#### **CLUB HOUSE:-**

- Air-Conditioned interiors
- Swimming Pool, Library
- Chess & Card Room
- Gymnasium

## **TOWER LAYOUT:-**





THREE BED ROOM TYPICAL FLOOR PLAN

SUPER AREA = 1875 sqft

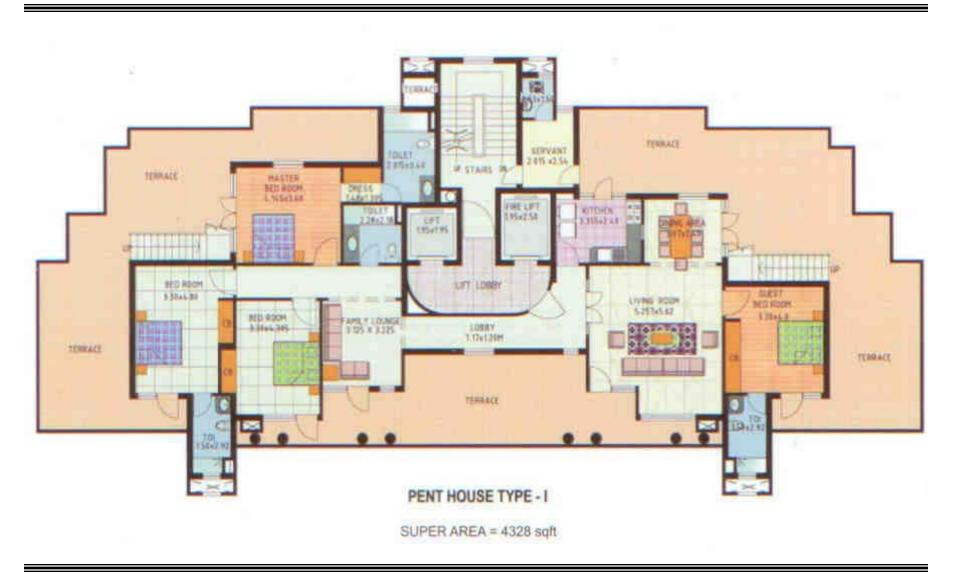


THREE BED STUDY TYPICAL FLOOR PLAN

SUPER AREA = 2020 sqft



www.abcbuildcon.in | +91 8470930121





PENT HOUSE TYPE -II SUPER AREA = 4683 sqft



## PENT HOUSE TYPE -III

SUPER AREA = 5324 sqft

# **SPECIFICATIONS:-**

JMD Gardens	7	SPECIFICATION
WALL FININSH	INTERNAL EXTERNAL	Acrylic emulsion paint on POP base Water-resistant textured paints.
FLOORING	LIVING/DINING BEDROOMS	Vitrified Tiles  Laminated wooden flooring in Master Bedroom / Vitrified  Tiles in other bedrooms.
WOOD WORK		Master bedroom will have cupboard
KITCHEN	FLOORINGS DADO PLATFORM	Ceramic Tiles/Granite Ceramic Tiles upto 5ft. height above floor level. Working platform top in granite with single bowl with drain board stainless steel sink.
TOILETS	FLOORING DADO FITTINGS	Ceramic Tiles Ceramic Tiles upto 7 ft. height Chrome plated brass heavy-duty washroom fixtures. Granite counter fro wash basin. Colored chinaware fixtures.
DOORS	~	Seasoned Hardwood frames with European style moulded skin door shutters.
WINDOWS		European style UPVC windows with glass pane.
ELECTRICALS		<ul> <li>All copper Electrical wiring in concealed conduits.</li> <li>Provision for adequate light &amp; power points.</li> <li>Telephone &amp; TV outlets in all the bedrooms and living room.</li> <li>Moulded Plastic switches with proactive MCB's</li> </ul>
STAIRCASE		Green Stone with railing
COMMUNICATION		Intercome Service
POWER BACK UP		■ 100% for common areas ■ 6.25 KVA Power Back up for each flat

# **Thank You**