

## **Marvel of Design**

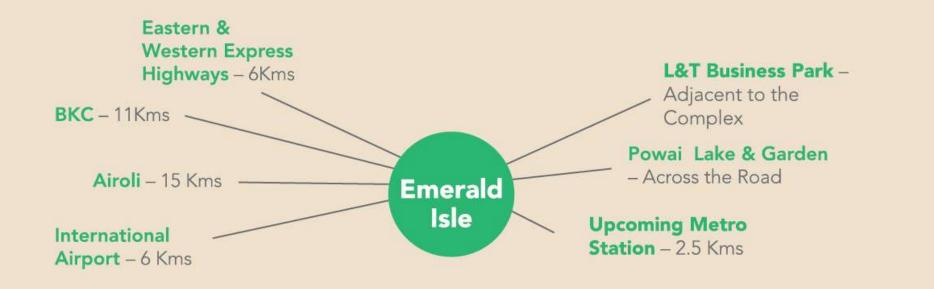


Emerald Isle is a cluster of eight magnificent towers rising above an elevated podium spread over 10 acres. Cutting-edge design, breadth of amenities, spaciously designed interiors and natural green views blend together in this project to create a living experience that's magnificent and b-918470930121 | www.abcbuildcon.in

## **Advantage Powai**

Powai is a teeming and bustling area of Mumbai that offers all the comforts of contemporary living and yet is pristinely green. Surrounded by a large lake, hillocks and green expanse, Powai is home to some of the finest residential developments as well commercial centers. With its many advantages like connectivity, modern retail options in proximity, schools and other amenities, Powai has evolved as the location of choice and also has appreciated significantly in terms of investment potential.





## Convenient, Connected & Promising





#### Features:

- Eight Residential Towers of
- 2, 2.5, 3 and 4 BHK homes
- Elevated, no-traffic podium
- Entrance lobby with visitor
- lounge area
- High-speed elevators

#### **Recreation Area:**

- Tennis Court
- Cricket bowling machine with net
- Skating rink
- Yoga & meditation centre
- Multi-purpose hall
- Reading lounge
- Golf simulator
- Natural accupressure
- therapy area
- Kid's play area (for different age group of children; including sand pit.)

#### **Clubhouse:**

T

- Swimming Pool
- Fully-equipped Gymnasium
- Sauna, Spa & Jacuzzi
- Squash & Badminton courts
- Indoor games room for table tennis, snooker & carom

#### **Fixtures & Finishes:**

- Air-conditioned homes with split ACs in living areas & bedrooms
- Motion sensors\* for automated lighting in passages and bathrooms
- Modular kitchen\*
- Marble flooring in living, dining and bedrooms
- Video Door phone

\* only in tower T1



## Location Advantage

1

Powai is few minutes drive to both Western and Eastern highways, international airport and BKC. With metro station, gardens, restaurants, hotels, retail areas, etc within walking distance, it's amazingly convenient.

# Appreciation Potential

2

Powai is fast appreciating in terms of real estate rates. With the trusted name of L&T, and all the features & amenities, the project is slated to appreciate considerably.

## **Amenities & Assurance Features**

3

Rich with sports, recreation and other amenities, podium level jogging areas, etc, the project offers a complete living experience.

4

With the trust and assurance of L&T behind this project you can be rest assured about promises being delivered.

### **VIEW FROM THE APARTMENTS**





### SITE LAYOUT PLAN



## **VIEW FROM SIGNATURE TOWER (T1)**

Nestled in natural surroundings of Powai Lake

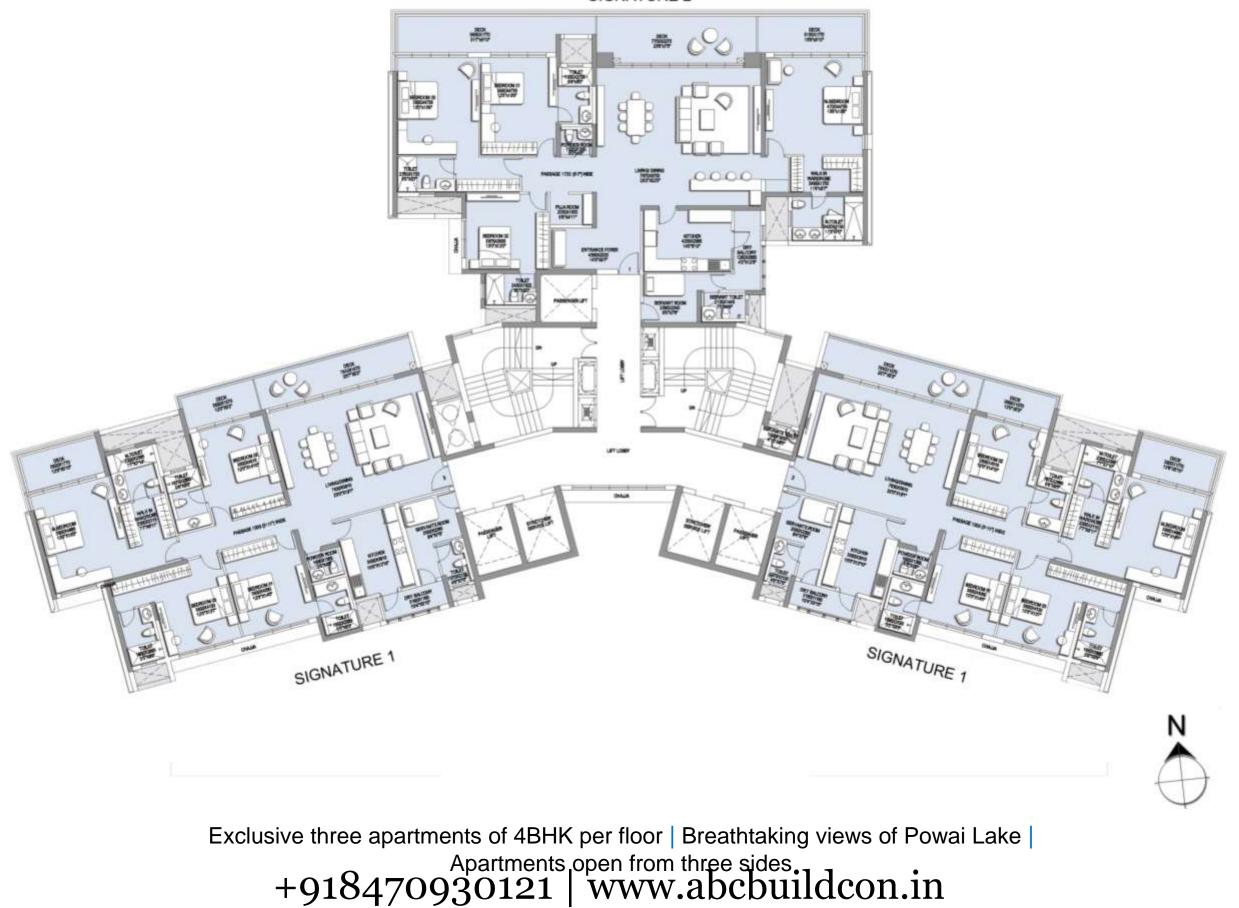
## VIEW FROM (T5) ARIANA, (T6) CLARION & (T7)





#### (T1) SIGNATURE TOWER TYPICAL FLOOR PLAN

SIGNATURE 2



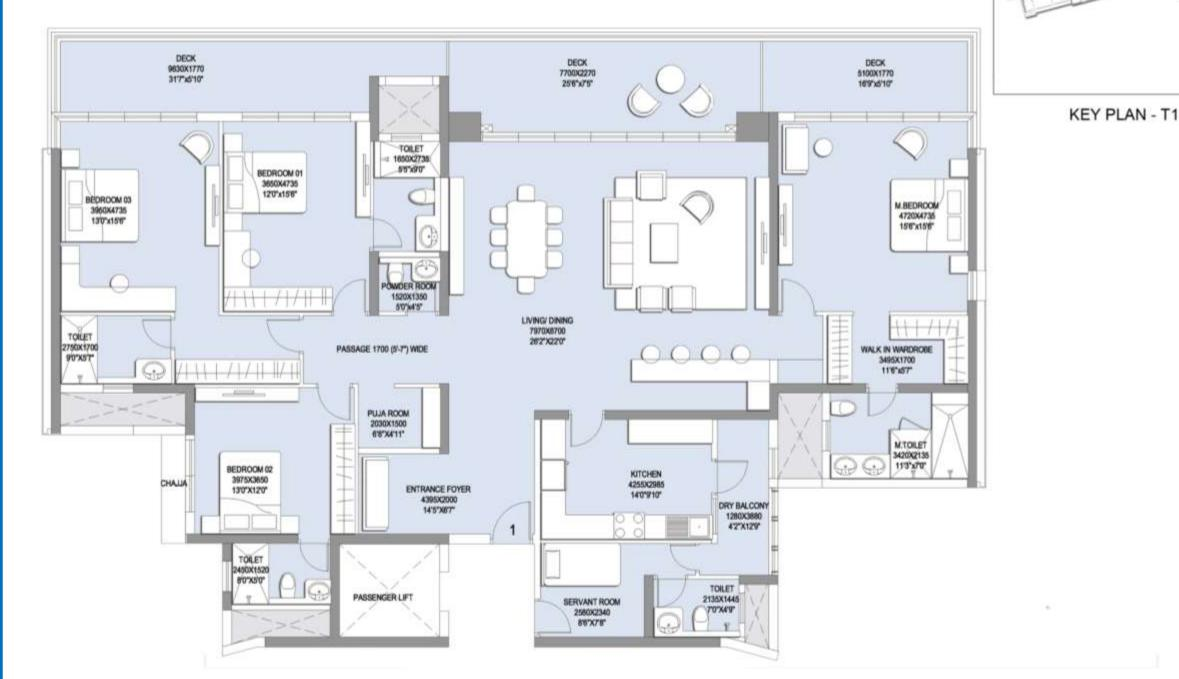
(T1) "SIGNATURE-I" UNIT PLAN – 4 BHK (3400) 1 Carpet Area – 2190.9 Sq.ft. DECK 7810X1570 Ν 267°X52 DECK 3820X1770 126733107 MTOLET 23000(2395 **KEY PLAN - T1** 7770710 BEDROOM 02 TOILET 36503(4510 1675X2860 120"X14'10" 56"X95" M.BEDROOM 3950X4880 130°X160\* WALK IN WARDROEM 23003(2115 7778811" IVING/DINING di. 7630X5810 250°X191\* PABBAGE 1200 (7-117) WEE 1/11/11/1/1/1/11 CHALIA POWDER ROOM SERVANTS ROOM KITCHEN 1650X1365 2550X2285 3050X3910 55"X4'5" 84"X76" 100°X1210 BEDROOM 01 BEDROOM 03 3650X4250 3650X4130 120"X137" 120"X140" 10 TOLET 1650X2660 TOLET 55789 1370X2135 45°X70\* DRY BALCONY TOLET 3160X1190 1650X2525 CHALIA 10'4"X3110" 55783

Lake facing apartment | Imported marble flooring | Split air conditioners | Luxurious master bedroom with walk-in wardrobe | Separate entry for servant room | Powder room for guests

(1

(T1) "SIGNATURE-II" UNIT PLAN – 4 BHK (4235)

Carpet Area – 2729.64 Sq.ft.



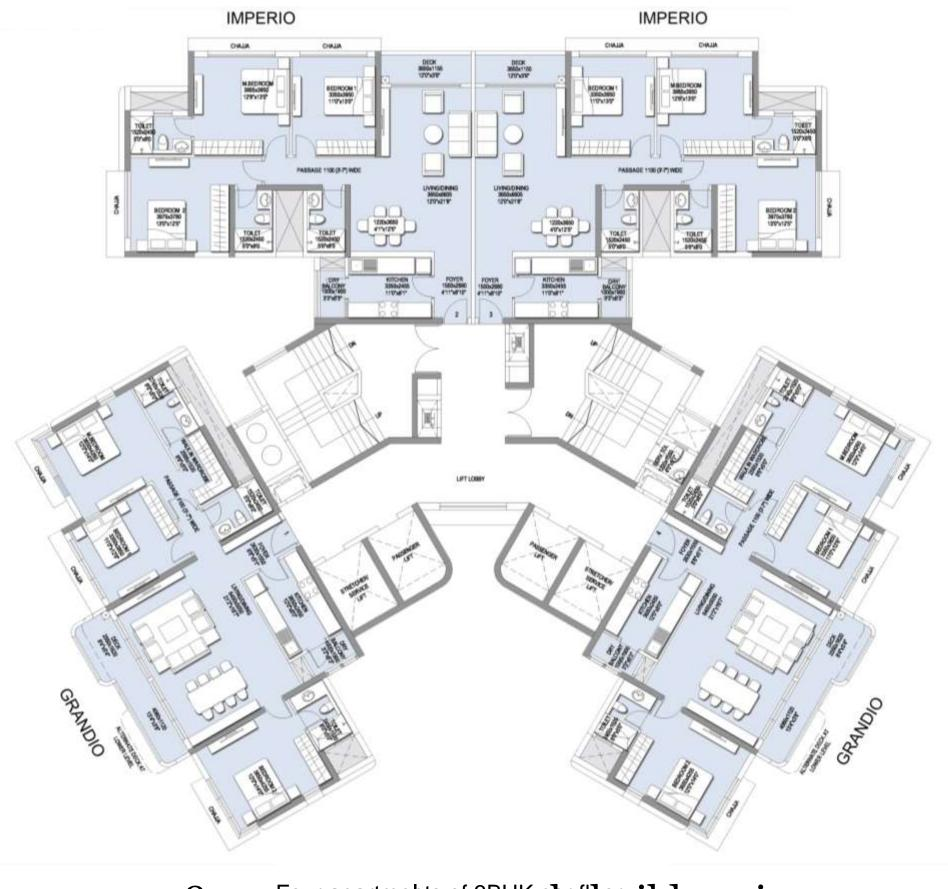
Lake facing apartment | Puja room | Large decks for enhanced viewing experience | Apartment open from three sides | Imported marble flooring | Split air conditioners in living area & bedroom | Luxurious master bedroom with walk-in wardrobe | Separate entry for servant room |

+918470930121 WWW.abcbuildcon.in

#### (T2) ASHMORE TOWER TYPICAL FLOOR PLAN



N

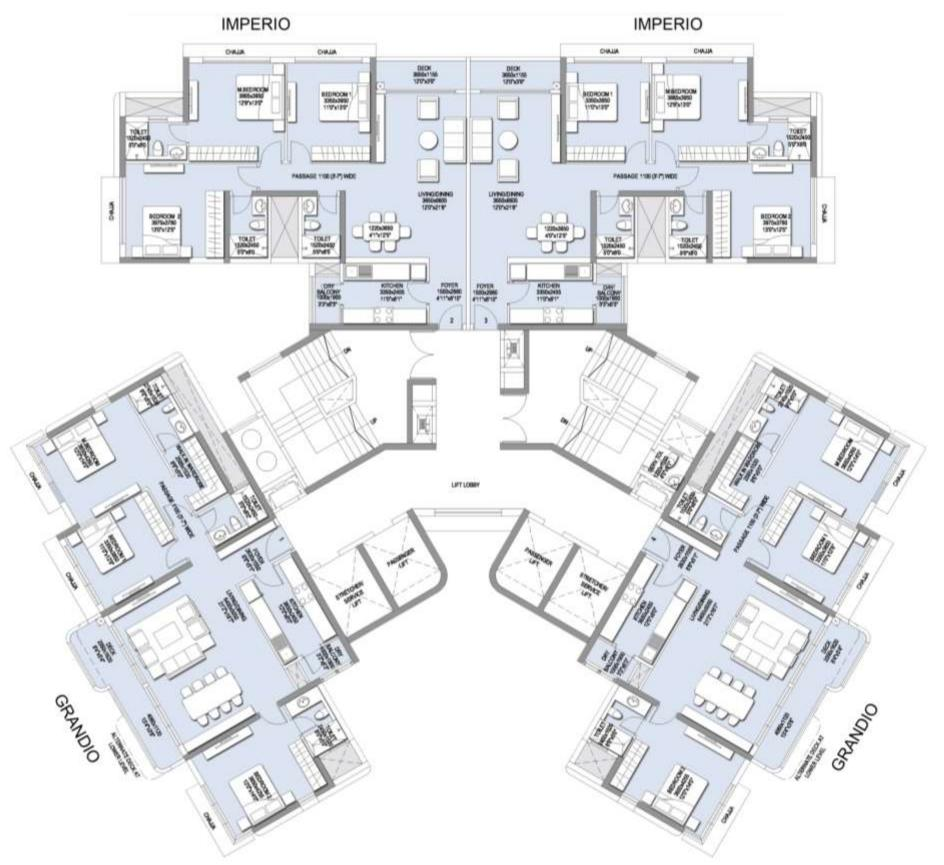


+91847053092709271ehtsof 3BHK ab & buildcon.in

#### (T6) CLARION TOWER TYPICAL FLOOR PLAN



NA

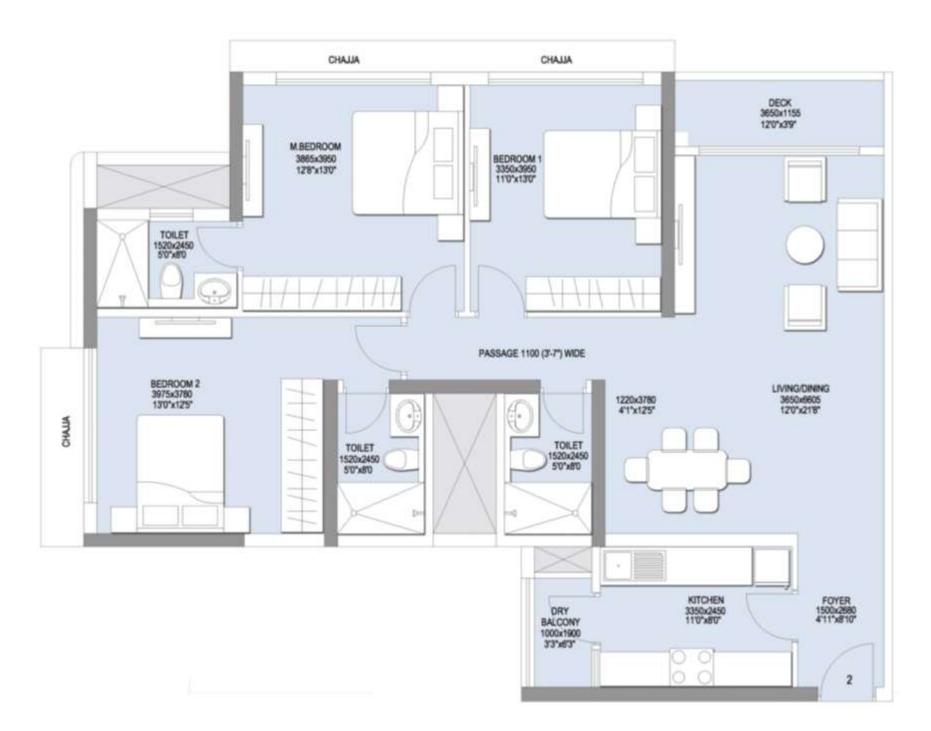



+91847053092709271ehtsof 3BHK ab & buildcon.in

C L&T Realty EMERALD ISLE POWAI

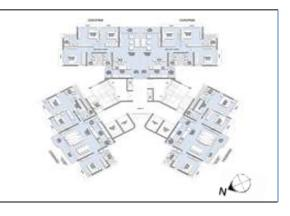
#### (T2) ASHMORE & (T6) CLARION TOWER "IMPERIO" UNIT PLAN 3BHK (1805)

Carpet Area – 1163.05 Sq.ft.





T2 Key Plan



T6 Key Plan

Two-sided open apartments for cross ventilation | Imported marble flooring | Split air conditioners in living & all bedrooms | Spacious master bedroom | Separate utility area

### (T2) ASHMORE & (T6) CLARION TOWER "GRANDIO" UNIT PLAN 3BHK (2010)

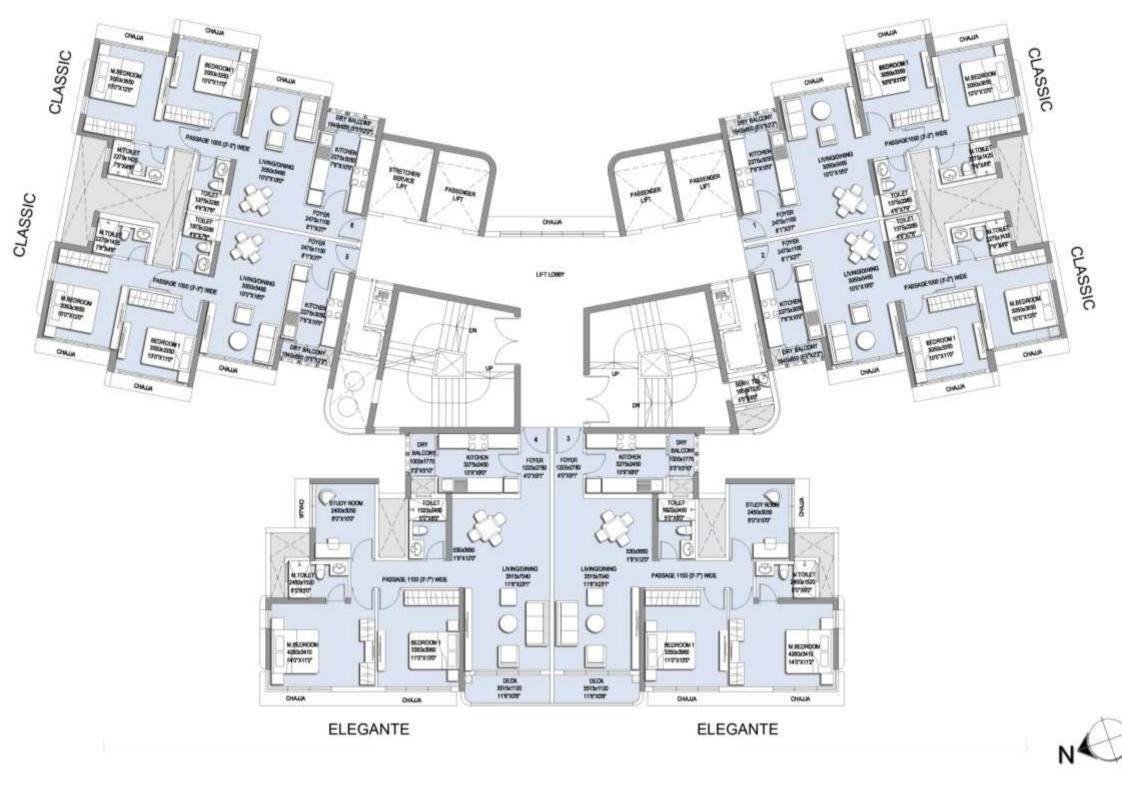
### Carpet Area – 1297.17 Sq.ft.



T6 Key Plan

Two-sided open apartments for cross ventilation | Imported marble flooring | Split air conditioners in living & bedroom | Spacious master bedroom with walk-in wardrobes | Separate utility area

(T3) WINDLEY & (T5) ARIANA TYPICAL FLOOR PLAN



G L&T Realty

**EMERALD ISLE POWAI** 

Six apartments per floor | Designed to increase maximum space utilization +918470930121 | WWW.abcbuildcon.in

(T3) WINDLEY & (T5) ARIANA TOWER "ELEGANTE" UNIT PLAN 2.5BHK (1540) Carpet Area – 993.09 Sq.ft. 3 (4) 3 DRY 0 1000x1775 3'3'x5'10" KITCHEN 3275x2450 10'9"x8'0" FOYER 1220x2780 4'0"x9'1" T3 & T5 Key Plan CHAJJA STUDY ROOM 2450x3050 8'0"x10'0" TOILET 1520x2450 5'0"x8'0" 530x3650 1'9"x120" LIVING/DINING 3515x7040 = PASSAGE 1100 (3'-7") WIDE 11'6'x23'1" M.TOILET 2450x1520 8'0"x50" M.BEDROOM 4260x3410 BEDROOM 1 3350x3960 14'0"x11'2" 11'0"x13'0" DECK 3515x1120 11'6"x3'8"

L&T Realty

**EMERALD ISLE POWAI** 

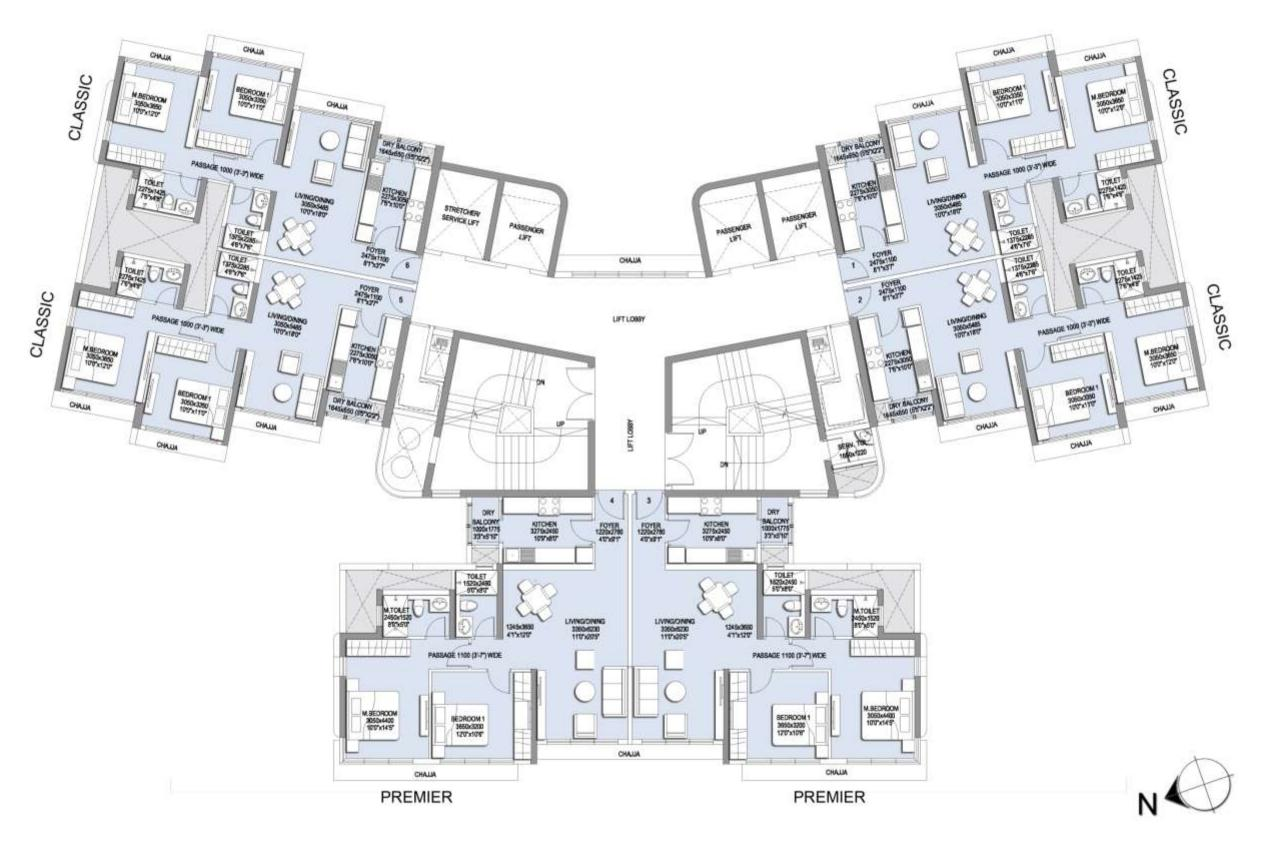
Efficiently designed 2 BHK with an extra room | Imported marble flooring | L shaped window for better view | Spilt air conditioners in living area & bedrooms | Hi-quality fittings for bathrooms +918470930121 | WWW.abcbuildcon.in

CHAJJA

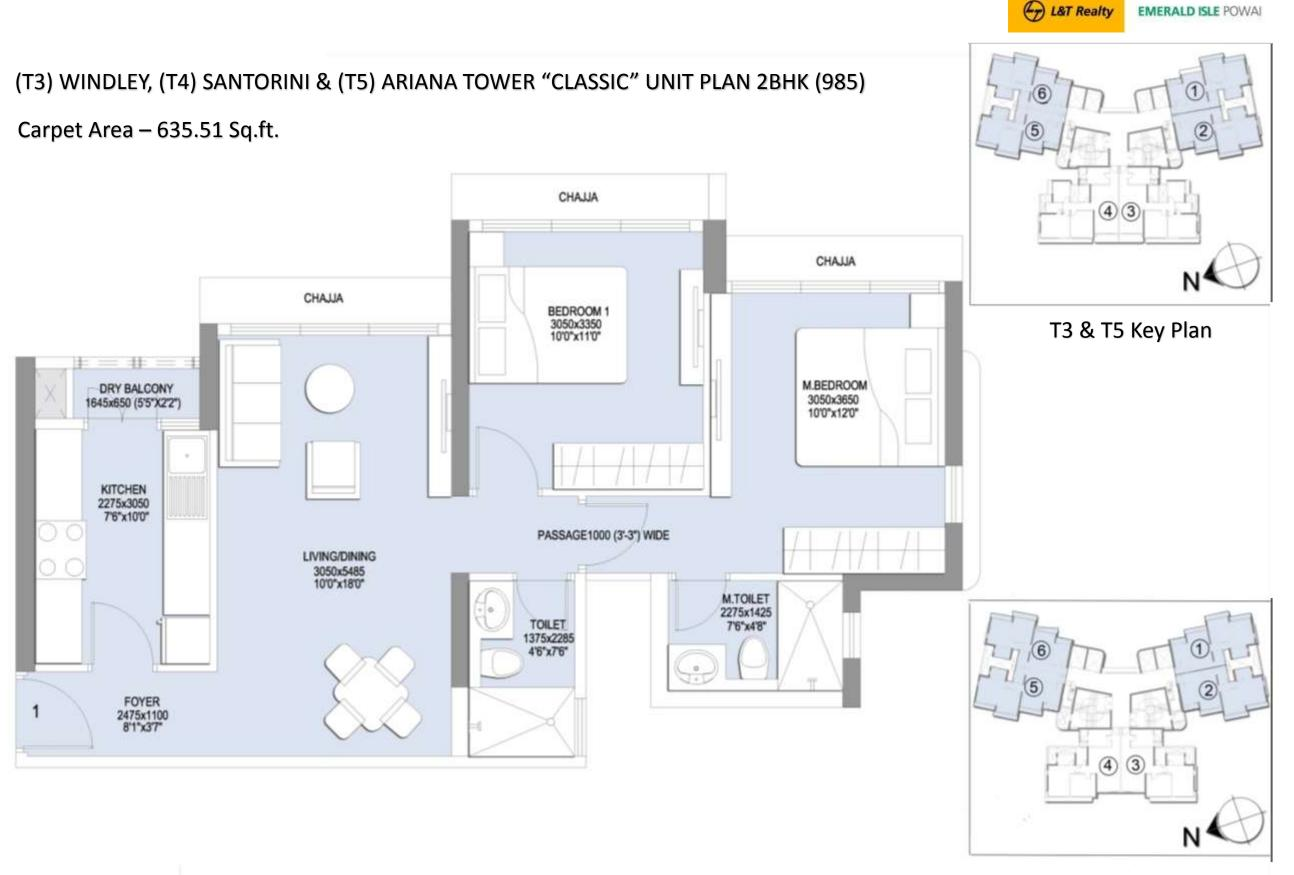
CHAJJA

C L&T Realty EMERALD ISLE POWAI

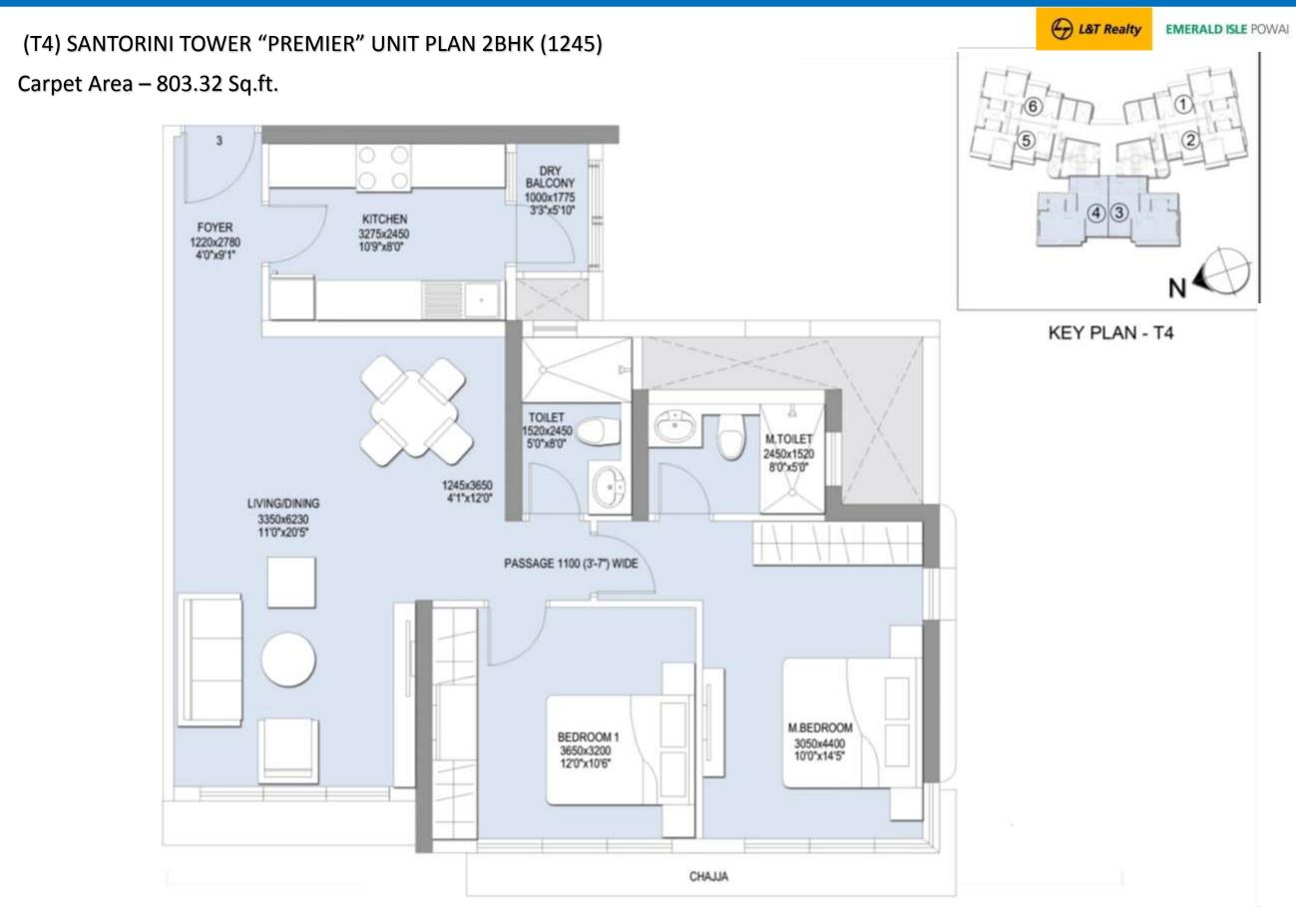
#### (T4) SANTORINI TOWER TYPICAL FLOOR PLAN



Exclusive 28814 to wer Six apartments per floor b Ech high deed elevators

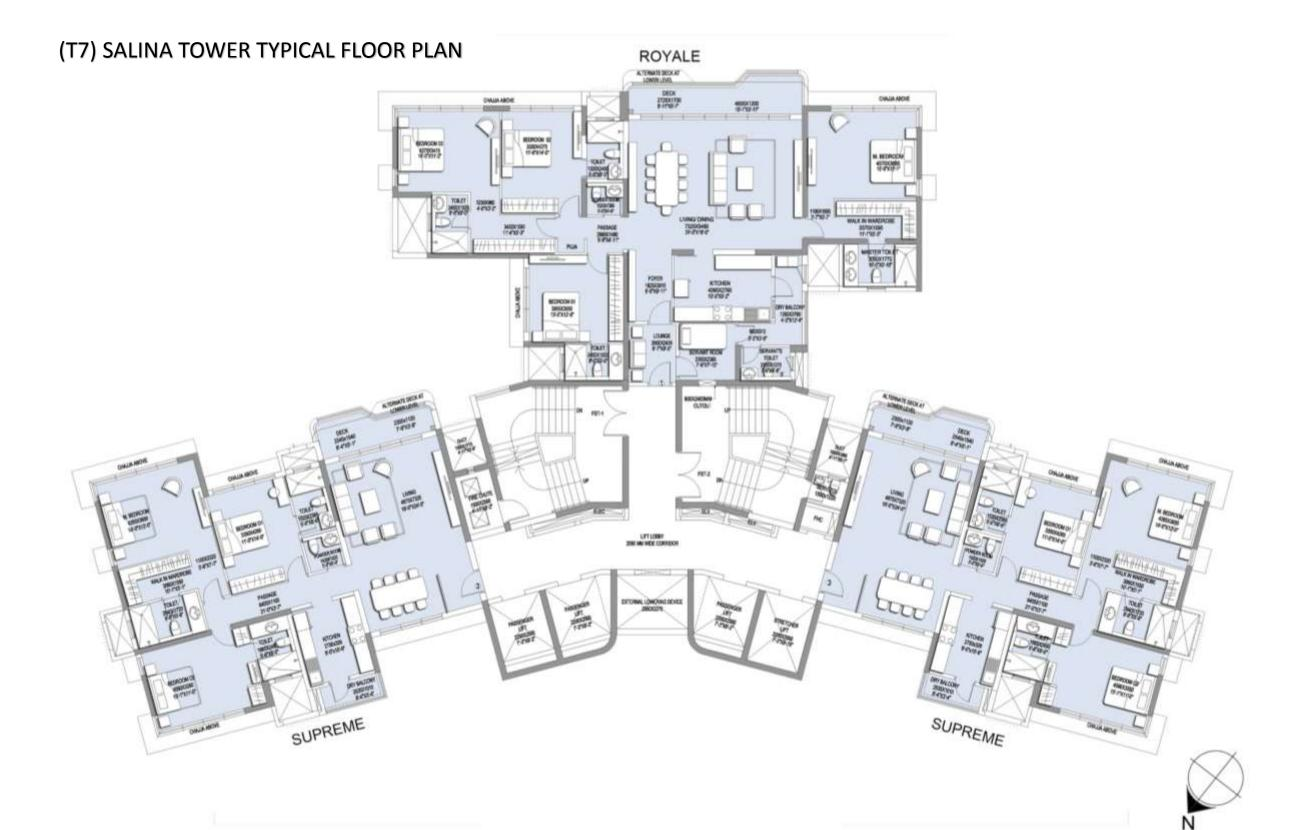


T4 Key Plan

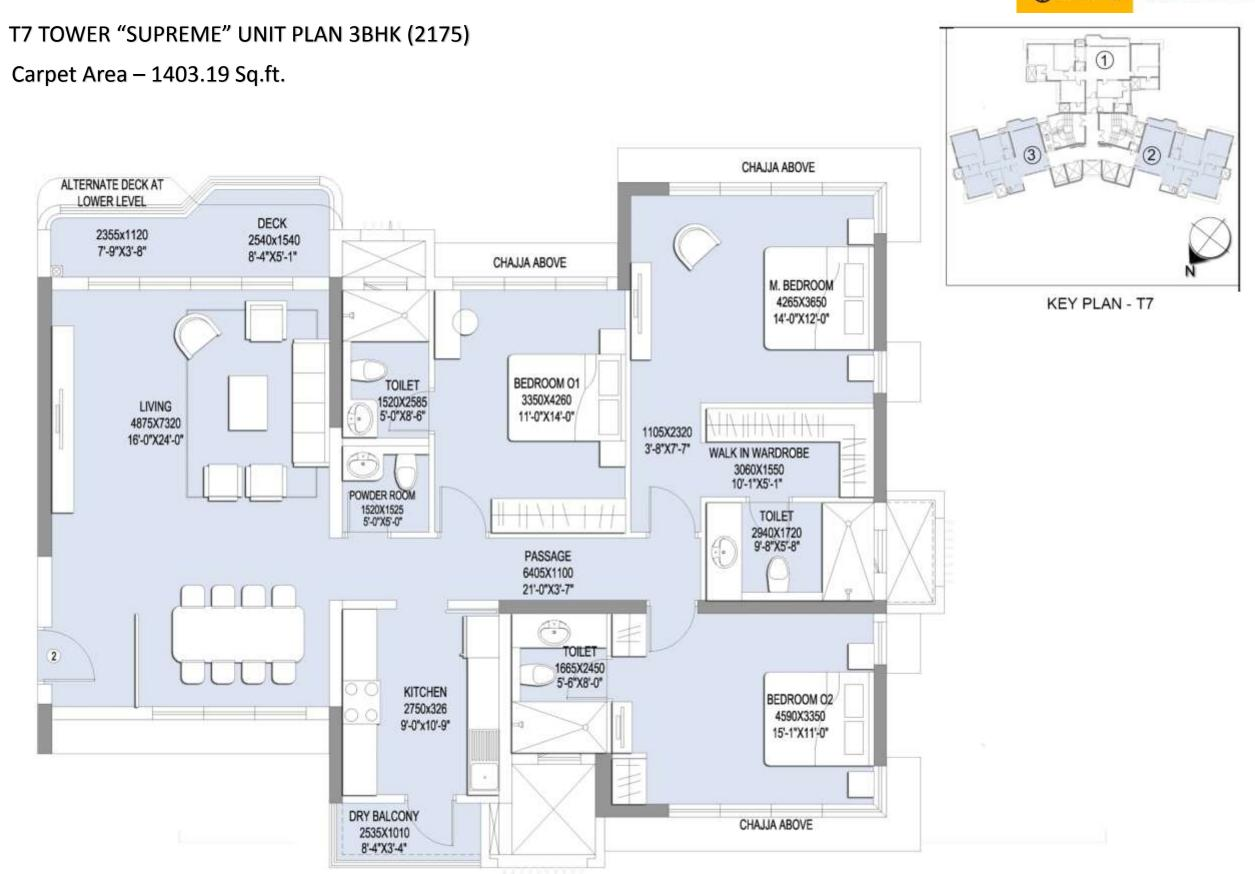


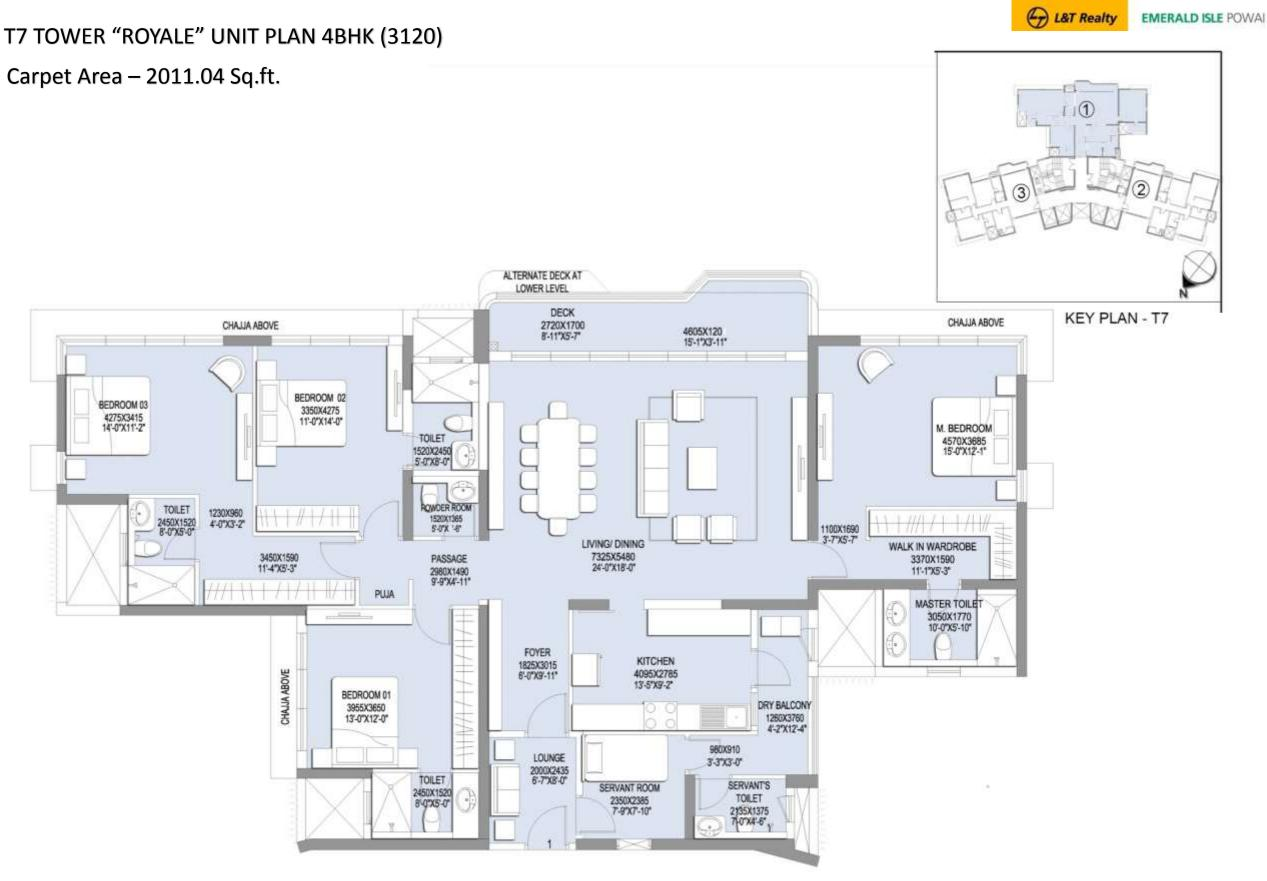
Garden facing residences I L shaped windows for better view I Spilt air conditioner in living area & bedrooms I +918470930121 fittings in bathroom build con.in





Three apartments per floor | Internal Podium and Landscaping view from all apartments +918470930121 | WWW.abcbuildcon.in





Puja room | Apartment open from three sides | Imported marble flooring | Split air conditioners in living & bedroom | Luxurious master bedroom with walk-in wardrobe | Separate entry for servant room | Powder room for guests +918470930121 | WWW.abcbuildcon.in