



Actual Photograph

Greetings From DLF!

Details of "Queen's Court", Our Limited Edition Homes in GK-II are as under.

Queen's Court i.e. 'E' Block: -

- Project Operational
- Immediate possession
- Total Units: 16 Apartments & 3 Pent Houses

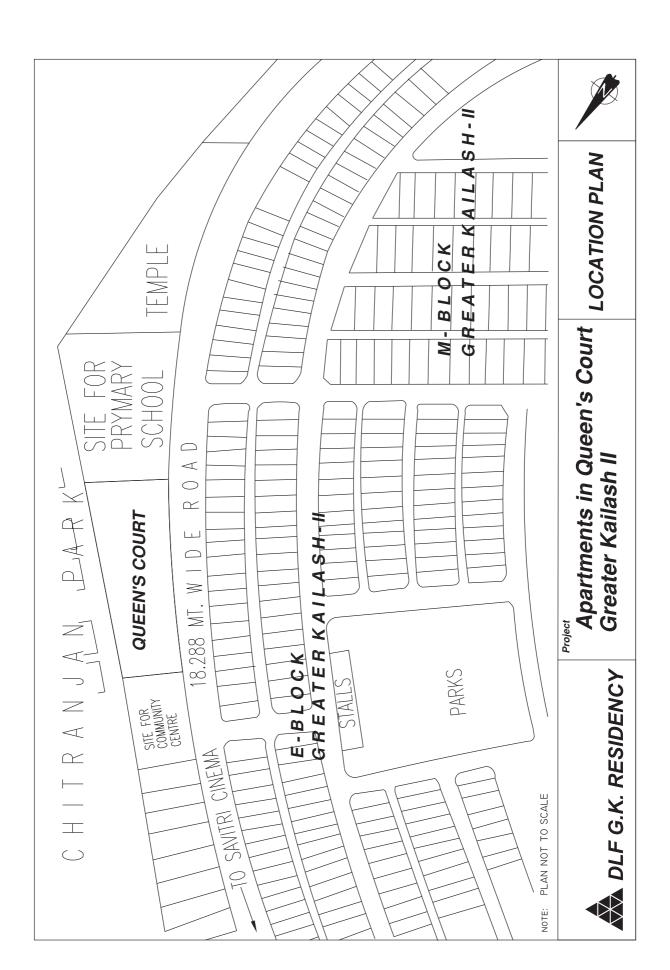
We have 2 Penthouses available on the seventh floor admeasuring **9073 sq ft approx (B107)** & **8572 sq ft approx (B207)** and 1 Apartment on first floor admeasuring **5937 sq.ft.** The Penthouse B207 is available as a pre-rented property.

• Sale Price : As applicable

+ Preferential Location Charges as applicable

+ Parking Space @ 10 lacs per Slot

(Details are elaborated in the Payment Plan Enclosed)



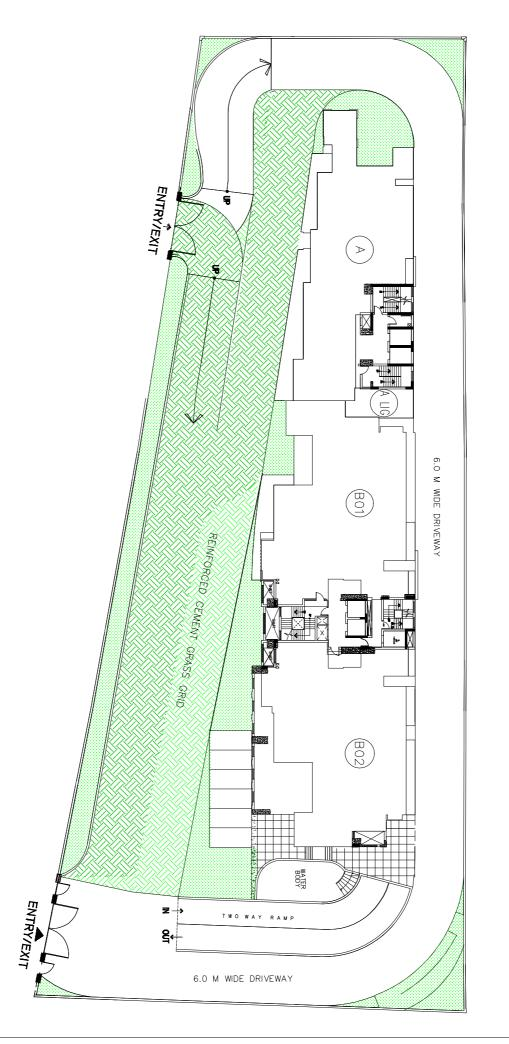


NOTE: PLAN NOT TO SCALE

Apartments in Queen's Court Greater Kailash II

SITE PLAN





Salient features of Queen's Court (E-Block): -

- Fully approved freehold property
- Completed & Operational Project
- Design Consultant : Hafeez Contractor
- Landscape Consultant : Hafeez Contractor
- Gated Community with 3-Tier Security Systems
- Integrated complex Apartments and Pent Houses
- 24-hours Power back-up
- Elaborate and fabulous Entrance Lobbies
- Dedicated Parking Slots for Residents and specifically earmarked
 Slots for Visitors
- High Speed Elevators
- Air-conditioned (VRV/VRF) Finished Flats with Modular Kitchens, including appliances and Modular Wardrobes.
- Close proximity to GK-II, M block market, for the ones who like to be amidst bustling city life
- Maintenance Agency to provide professional maintenance services
- A fully equipped gymnasium. A perfect fit for those who like to be fit
- A Multi purpose hall inside the property for hosting everything worth celebrating



NOTE: PLAN NOT TO SCALE

1800x3850 5'-10" x 11'-11 BED ROOM 4200 X 6000 13'-9" X 19'-8" BED RM. 4100 X 4685 13'-5" X 15'-4" LIVING ROOM 10800X 5600 35'-4"X 18'-4" 1200 WIDE PASSAGE LOBBY 4200 X 3915 13'-9" X 12'-10" DINING 4200 X 5828 13'-9" X 19'-1" PW. TOI. Q 2170x3320 7'-1"x10'-10" Ð S.ROOM 2890X3518 9'-5"X11'-6" TERRACE ENTRY BALCONY 1950x2100 LOWER LEVEL PLAN LIFT 1950x2100 LIFT LOBBY S. LIFT 1.92X2.55 SHAFT

Apartments in Queen's Court Greater Kailash II

Saleable Area

PENTHOUSE NO. B701

9073 SFT



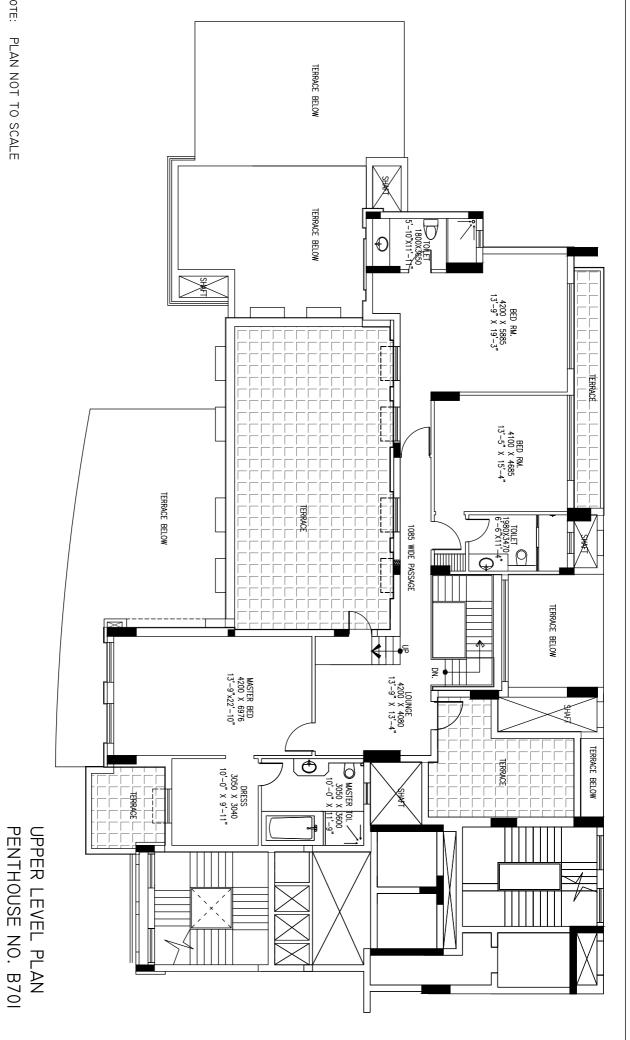
www.abcbuildcon.in +918470930121



NOTE: PLAN NOT TO SCALE

Apartments in Queen's Court Greater Kailash II



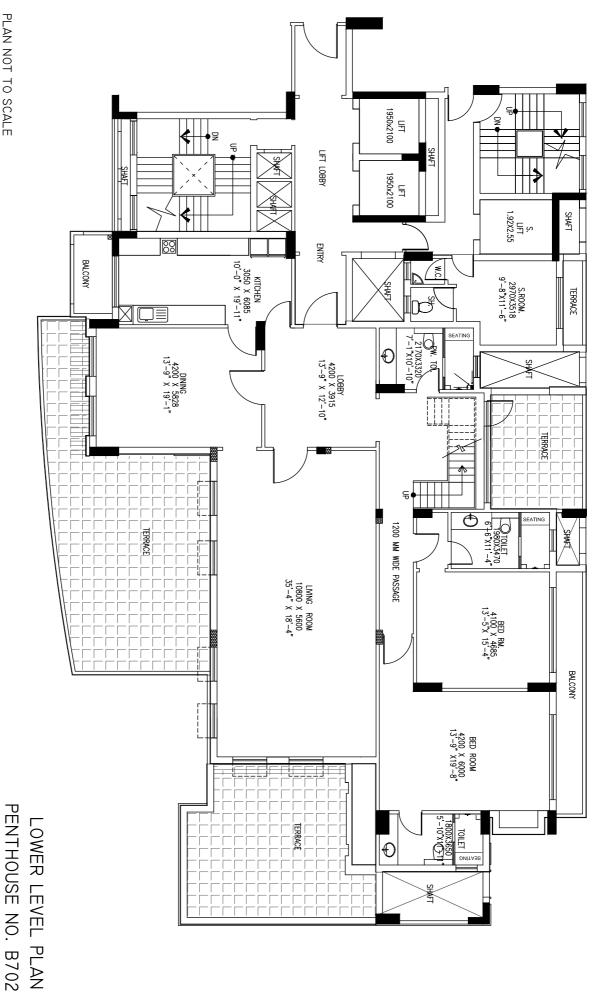


www.abcbuildcon.in

+918470930121



NOTE: PLAN NOT TO SCALE



Apartments in Queen's Court Greater Kailash II

Saleable Area

8572 SFT

www.abcbuildcon.in +918470930121



NOTE: PLAN NOT TO SCALE

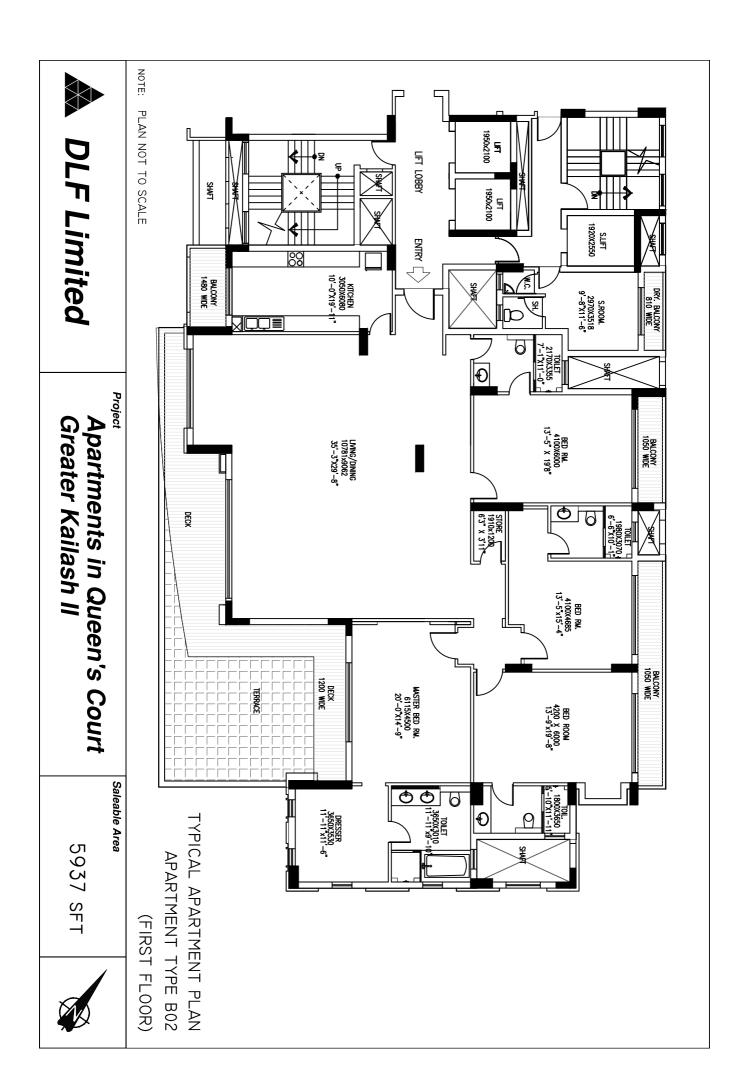
DRESS 3050 X 3040 10'-0" X 9'-11" LOUNGE 4200 X 4080 13'-9" X 13'-4" MASTER BED 4200 X 6975 13'-9" X 22'-10" 2 TERRACE BELOW 0 TOILET 1980X3470 6-6"X11"-4" TERRACE BELOW 1085 WIDE MM PASSAGE BED RM. 4100 X 4685 13'-5" X 15'-4" BED ROOM 4200 X 5885 13'-9" X 19'-3" UPPER LEVEL PLAN PENTHOUSE NO. B702 TERRACE BELOW

SHAFT

Apartments in Queen's Court Greater Kailash II



+918470930121 | www.abcbuildcon.in



Specifications - Queen's Court

| SPECIFICATIONS/ FINISHES Structure designed for the higher seismic considerations for Zone-V, against Zone-IV as stipulated by the code, for better safety. Air conditioned Apartments with Energy Efficient VRV System/Split Ac's. Environment friendly with Rain Water Harvesting system, and use of treated water from Central STP for flushing. | | | |
|--|---|-------------|--------------------------------|
| | | | obies and Entrance Halls. |
| | | | |
| | | Description | Specifications 'Queen's Court' |
| LIVING/DINING | | | |
| loor | Imported marble. | | |
| Walls | Acrylic emulsion paint on POP punning. | | |
| Ceiling | Gypsum board ceiling painted in Acrylic emulsion paint. | | |
| Doors | Solid wood door frames. Panelled shutters made of solid core with satin finish duco paint. | | |
| Fittings/Fixtures | concealed down lights /cove lights of standard make. | | |
| BED ROOMS | | | |
| loor | Imported marble. | | |
| Walls | Acrylic emulsion paint on POP punning. Gypsum board ceiling painted in Acrylic emulsion paint. | | |
| Ceiling Doors | Solid wood door frames. Panelled shutters made of solid core with satin finish duco paint. | | |
| Modular Wardrobes | Imported wardrobe in wood with satin finish duco paint. | | |
| Fittings/Fixtures | concealed down lights /cove lights of standard make. | | |
| KITCHEN | ostosalisa do tri ligitio 700 to ligitio of statidata mako. | | |
| Walls | Combination of tiles and acrylic emulsion. | | |
| Floor | imported marble. | | |
| Counter | imported marble. | | |
| Fittings/ Fixtures | CP fittings & Double bowl SS Sink, Exhaust fan. | | |
| Citchen Appliances | Modular Kitchen with Hob, Chimney, Oven, Microwave, Dishwasher, Refrigerator, Washing Machine & geyse | | |
| Cooking Gas | Piped and individually metered natural gas (PNG) for hob. | | |
| Balcony | | | |
| loor | Imported marble. | | |
| oilets | | | |
| Walls | Combination of imported marble, acrylic emulsion and mirror. | | |
| Floors | Imported marble. | | |
| Counters Fixtures / Accessories | Imported marble. Exhaust fan, Geyser, Under Counter Cabinets, and Glass shower - partition with shutter, Towel rail, Toilet page. | | |
| ixioles / Accessolles | holder, soap dish, Robe hooks. | | |
| Sanitary ware/ CP | Jacuzzi in Master bath, CP fittings Faucet, Wash Basin & Wall-Hung WC, Health Faucet. (China ware of Villera | | |
| ittings | Boch and CP fittings of Grohe). | | |
| Doors | Solid wood door frames. Panelled shutters made of solid core with satin finish duco paint. | | |
| Fire Fighting System | Sprinkler, smoke detector and alarm system provided as per NBC norms. | | |
| Servant's Room | | | |
| loor | Anti-skid ceramic/vitrified tiles. | | |
| Walls | Acrylic emulsion paint on walls. | | |
| Toilets | Combination of ceramic tiles, acrylic emulsion and mirror in walls; Anti-skid ceramic tiles in flooring; Towel rail, Toilet paper holder, soap dish, Robe hooks; Conventional CP fittings, Wash Basin & WC. | | |
| Doors | Solid wood door frames. Panelled shutters made of solid core with satin finish duco paint. | | |
| external Glazings | | | |
| Windows / External | Energy Efficient, Sound insulated Double glass units with - tinted /clear glass with Aluminum/UPVC frames in | | |
| glazings | habitable rooms and aluminum/UPVC glazing with Single Pinhead/Tinted /Clear glass in all toilets. | | |
| Electrical | | | |
| Fixtures/Fittings | Modular switches and copper wiring, ceiling fans in all Rooms . light fittings in Toilet, Kitchen, Corridor and | | |
| Power Back-up | 100 % DG Power back-up for all the Apartments and Common areas. | | |
| | Not exceeding 25 KVA per Apartment and Not exceeding 35 KVA per Penthouse. | | |
| Security System | Secured Gated Community with access Control at Entrances and CCTV for Parking Area and Entranace Lobby at Ground Floor. | | |
| iff Lobby | land and an and a | | |
| Floor | Imported marble. Suitable combination of Marble (wall paper and Aprilia Exculsion to thursd point amballished with mirror | | |
| Walls | Suitable combination of Marble/wall paper and Acrylic Emulsion textured paint, embellished with mirror. | | |
| Staircases | grapita | | |
| Floor | granite. | | |
| Wall | Flat oil paint. | | |
| Exterior Finishes | Combination of plaster, paint and stone. | | |
| Common Recreationa | | | |
| Facilities | Multi purpose hall. | | |
| | Reading lounge/library. | | |

QUEEN'S COURT, G.K.II

PRICE LIST

PRICES

Basic Selling Price of Apartment As applicable

Preferential Location Charges As applicable

Parking (per slot) Rs. 10 lacs per slot

Down Payment Rebate 2 %

Interest Bearing Maintenance Security (IBMS) Rs. 500/- per sq.ft.

DOWN PAYMENT PLAN

On Application for Booking Rs. 2 Cr. (Plus Service Tax)

Within 30 days of Booking 90 % of Sale Price

(Less Booking amount & Down Payment Rebate)

On Possession 10% of Sale Price + IBMS + Stamp duty &

Regn Charges

TIME BOUND INTEREST-FREE INSTALLMENT- PAYMENT PLAN

Payment

On Booking Rs. 2 Cr (Plus Service Tax)

Within 2 months of Booking 40 % of Sale Price (Less Booking Amount)

Within 4 months " 30 %

Within 6 months " + IBMS + Stamp duty & Regn

charges

SALE PRICE OF UNIT (BASIC SELLING PRICE + PLC) x (SUPER AREA OF

APARTMENT) + COST OF 2/3 PARKING SLOTS

Prices indicated above are subject to revision from time to time at the sole discretion of the company. Service tax Extra, as applicable